How To Join a Zoom Meeting on Mobile?

Click on the Zoom Meeting link provided by **Enrich**For example: https://zoom.us/j/645651308
And follow the different steps below



Click on **Download** the App from AppStore or Google Play 1t is **FREE**.

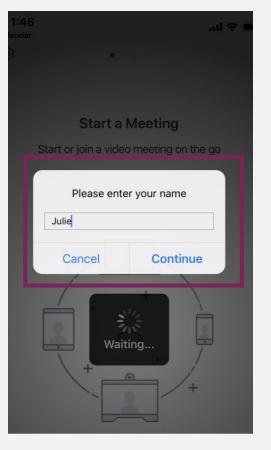
Enter your name and click on **Continue**

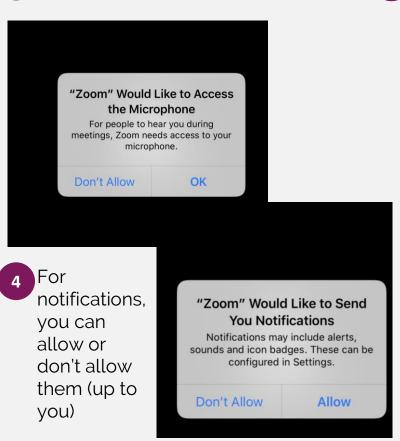
Click on **OK** to let Zoom access your microphone

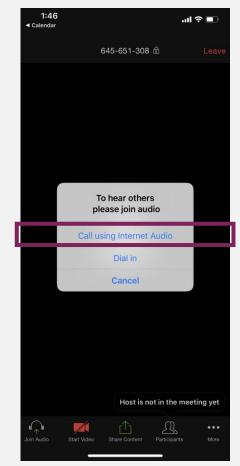
Click on Call using Internet

Audio to hear others









Key Zoom Functions

1:47 매 후 💷 ■ Calendar 645-651-308 🗈 Leave Host is not in the meeting yet Mute Start Video Share Content

You can leave the meeting by clicking the **Leave** button

You can show your face to other participants by clicking **Start video** button



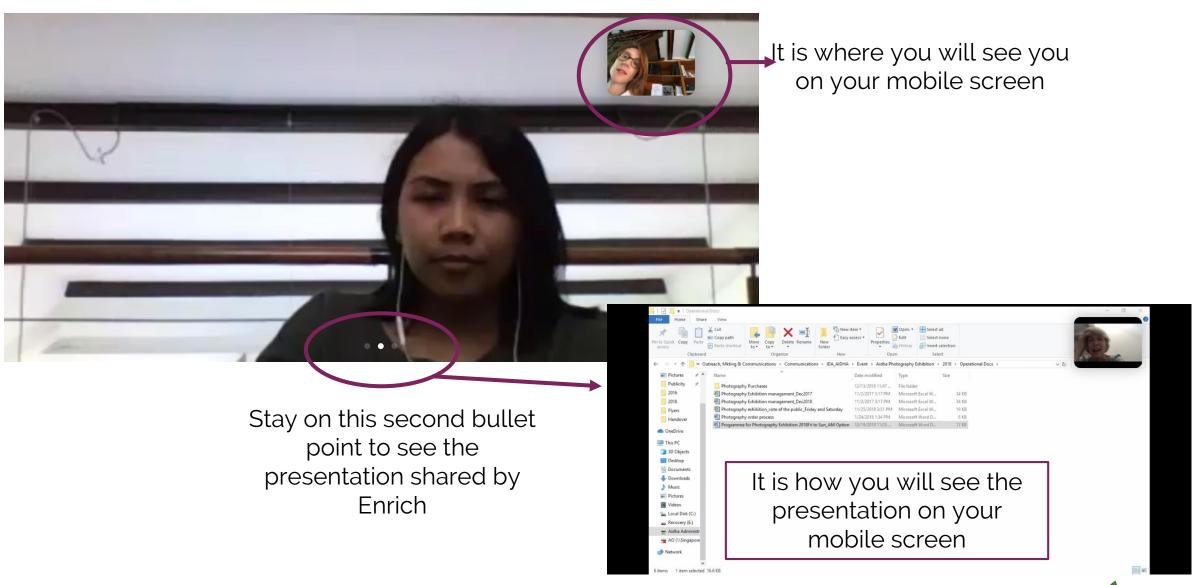
This guide was created and kindly shared with Enrich by Aidha, Singapore. © Copyright 2020 Aidha. All rights

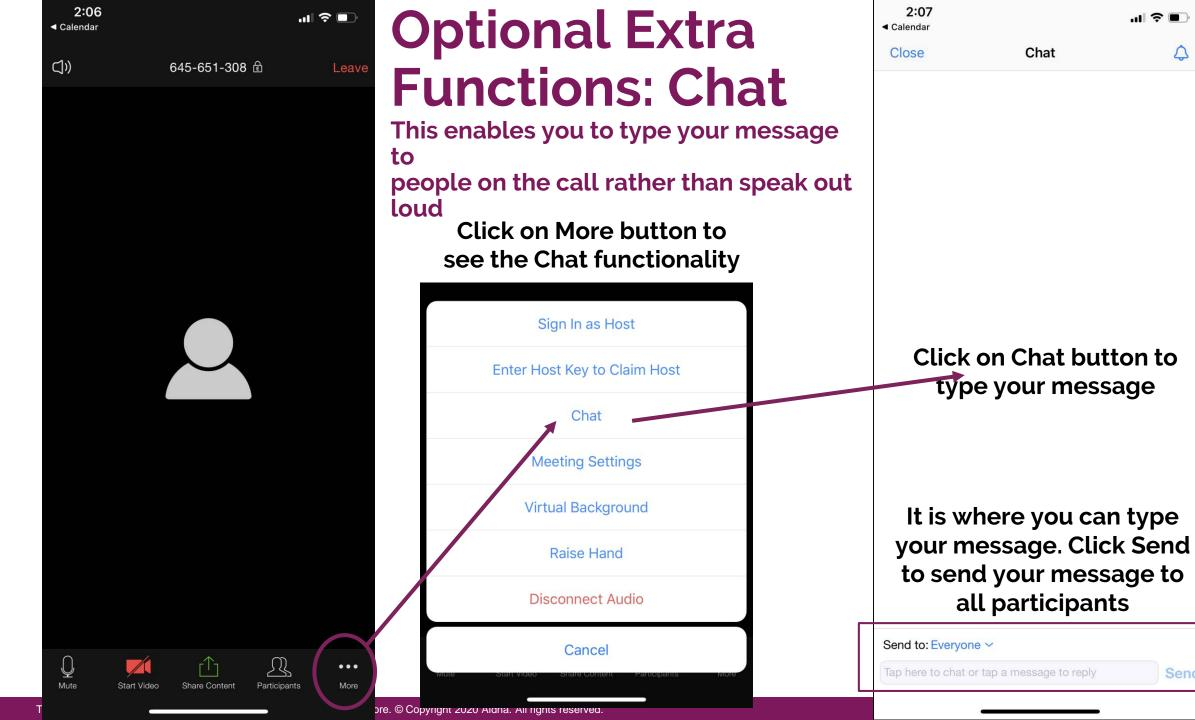
You can mute or unmute

yourself by clicking this

button

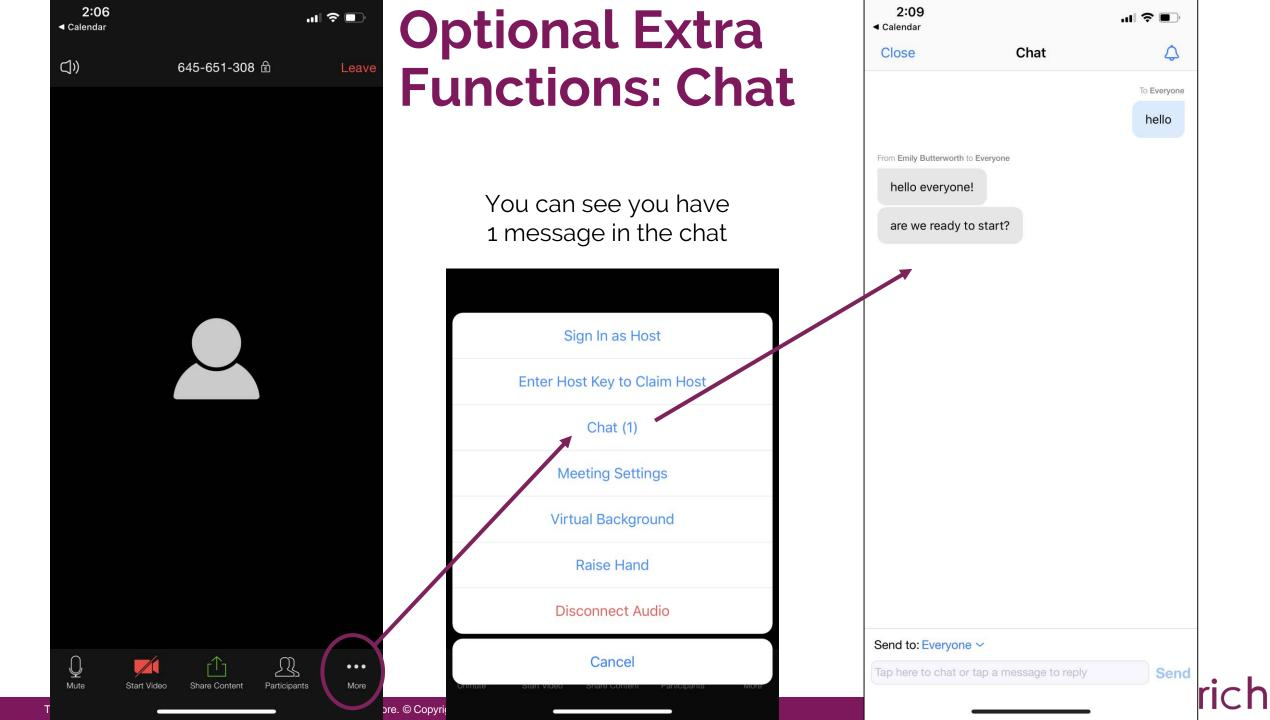
Key Zoom Functions





매 후 🔳

Send



Rules and Guidance for the Online Seminar

- ✓ Only one person speaking at a time.
- ✓ Put and keep your microphone on 'mute' unless you would like to talk (to test your microphone or to ask a question or make a comment).
- ✓ At the beginning of the session the trainer will check that everyone can see and hear ok. If you can't, please say so at this point.
- ✓ Save any questions or comments you have until they are invited by the trainer.
- ✓ When you are invited by the trainer to say something, don't be shy to speak up but also try not to speak over others.
- ✓ Be aware that we may not be able to cover everyone's questions during the session or give everyone the chance to talk. We will try our best to cover questions on the day or share answers.

